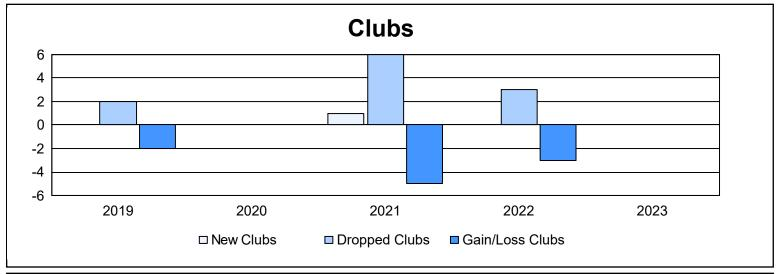
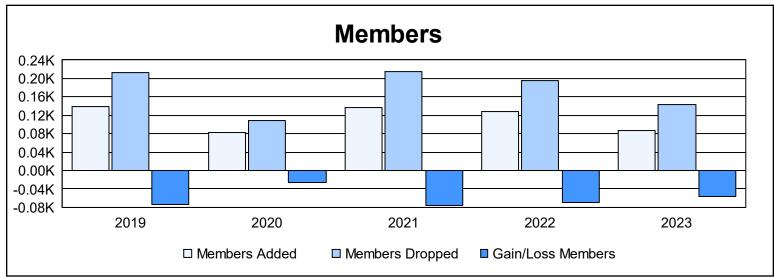
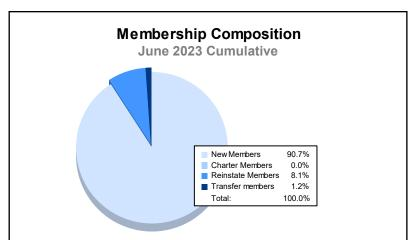
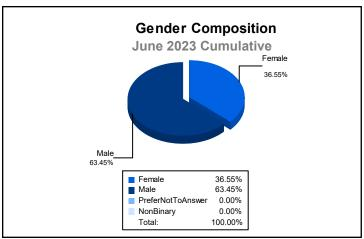
District 25 E As of June 2023 Cumulative

Year	New Clubs	Dropped Clubs	Gain/ Loss Clubs	New Members	Charter Members	Reinstate Members	Transfer Members	Total Member Added	Total Members Dropped	Gain/ Loss Members
2018-2019	0	2	-2	124	4	8	3	139	212	-73
2019-2020	0	0	0	72	0	9	1	82	108	-26
2020-2021	1	6	-5	69	38	6	24	137	214	-77
2021-2022	0	3	-3	118	1	3	5	127	196	-69
2022-2023	0	0	0	78	0	7	1	86	143	-57
Average	0	2	-2	92	9	7	7	114	175	-60









MBR0065 Page 2 of 2 5/10/2024 0:28:39PM